SAP Fiori,



Lessons & Best Practices for S/4 HANA

Session Information

Speaker: Jaydeep Dakhawe, PMP Sr. Manager, SAP CoE, Novavax Inc.

- Novavax implemented SAP S/4 HANA 1909, Extended edition, for US operations in July 2021.
- Implemented Swedish manufacturing operations in this global instance in Dec. 2022
- Rolling out template to global entities.
- Hyper scalar model with limited use of BTP

At Novavax, I am responsible for SAP CoE Tech operations (Basis, Security & Integrations). In the past I have managed variety of ERP Implementation, Conversion, Migration programs and CoEs.

In this session I will present:

- Fiori UI Introduction
- Fiori in SAP Security model
- Fiori Apps, deep dive
- Key Takeaways (Best Practices & Lessons Learned)

This session will not focus on:

- Fiori or UI5 development
- Infrastructure, Platform or Integration



Overview

Novavax is a biotechnology company focused solely on vaccines for infectious diseases

A rich heritage developing vaccines against some of the world's most serious infectious threats

Our vaccine platform combines a well-understood recombinant protein approach with innovative nanoparticle technology

Immunogenic particles and unique Matrix-M[™] adjuvant to enhance the immune response

Advancing a pipeline of vaccine candidates, including COVID-19 variant strains, COVID-19-Influenza Combination vaccine and RSV

Matrix-M adjuvant is a component of a late-stage malaria vaccine candidate in development by University of Oxford and Serum Institute of India

We are proud of our response to the COVID-19 pandemic

Developed a global manufacturing network, gained authorization in more than 40 countries and Emergency Use Listing from the World Health Organization and delivered vaccine worldwide

Our Mission & Values



SECTION

Fiori Introduction



Fiori Introduction

Released in 2013, Fiori is available for customers for almost a decade!

Fiori 1.0 (2013)

Fiori 2.0 (2016)

Fiori 3 (2018)

Fiori with Horizon (recent)

- SAPs unified user interface across platforms and devices
- Harmonized look and feel
- Holistic user experience for SAP
- Visually pleasing designs
- Strong focus on ease of use
- Simple and intuitive experience across platforms
- Based on SAPUI5



Values

- Consistency
- Integration
- Intelligence

Principles

- Role-based
- Adaptive
- Simple
- Coherent
- Delightful

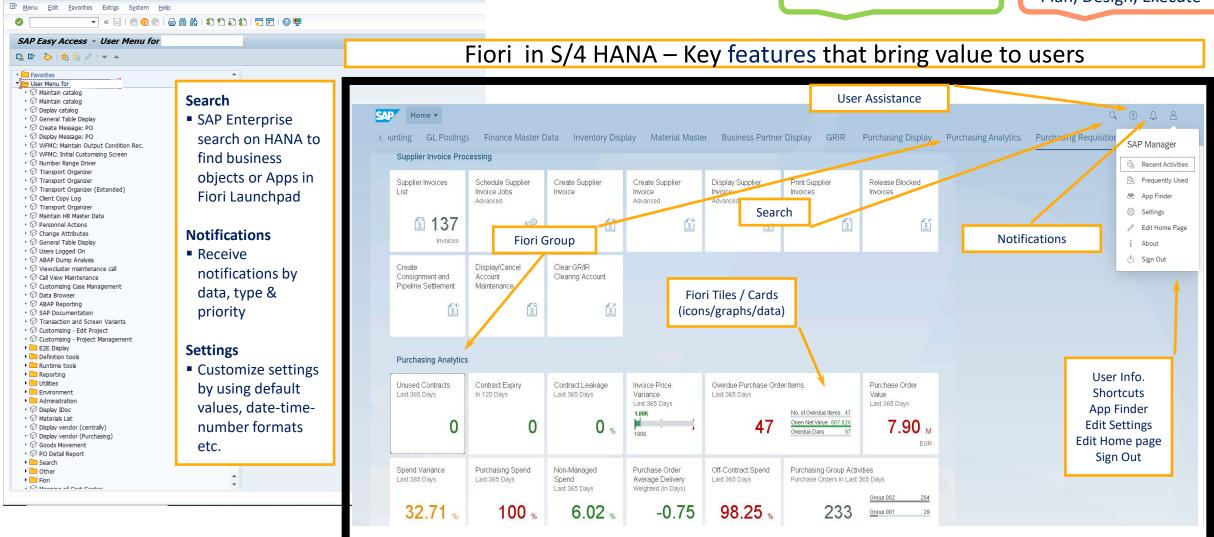
Practices

Design-led development



SAP GUI and Fiori – side by side

- Align to business process
- UI strategy
- Plan, Design, Execute







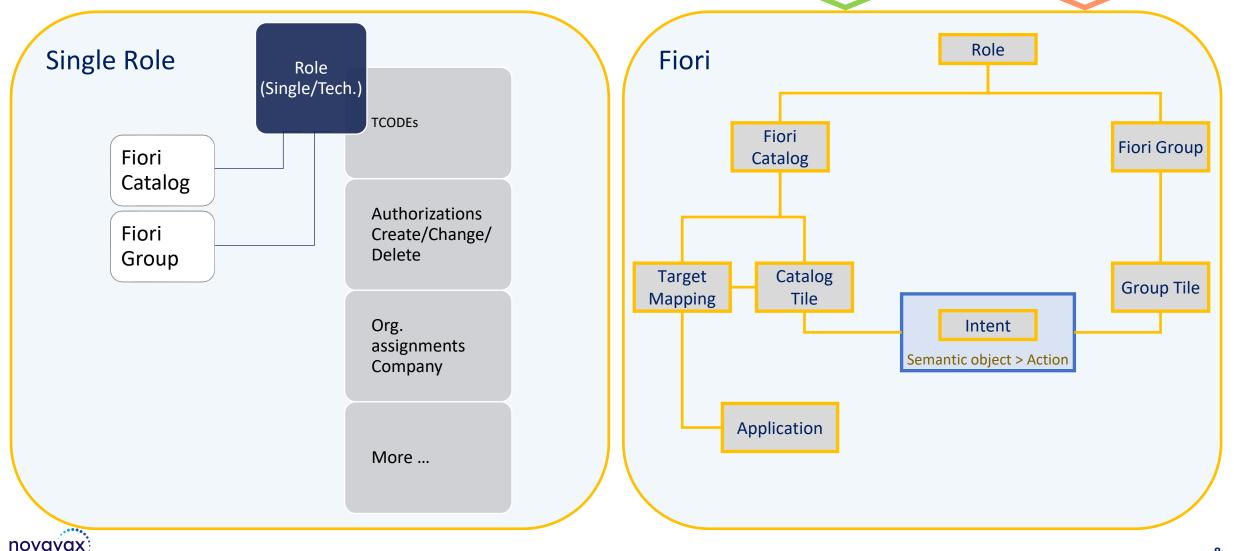
Fiori in SAP Security



Fiori Structure

- 1:1:1 zRole:zCatalog:zGroup
- Documentation
- Consistency checks

- Development & Maintenance
- Orphaned components
- Reporting & Governance



Fiori in global security model







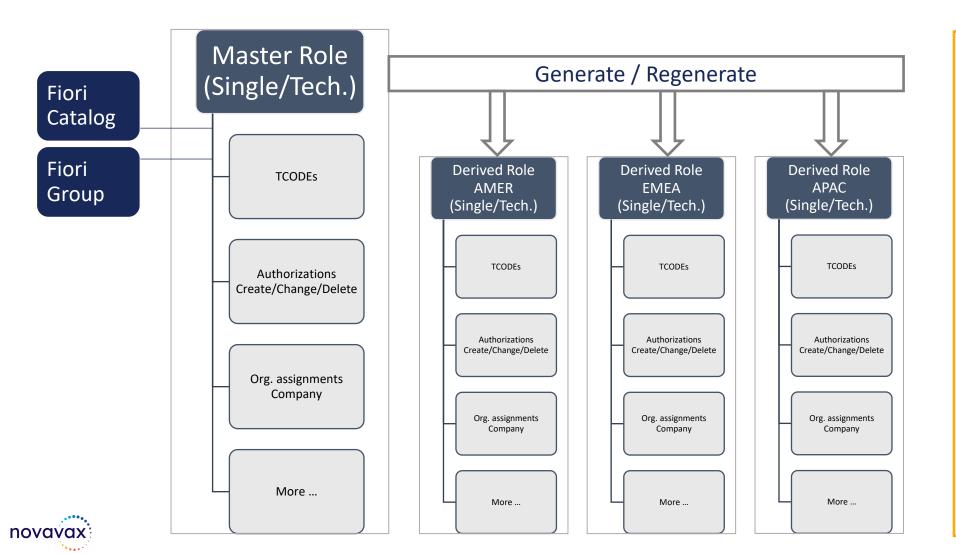
- Global Companies have user base in multiple geographic locations
- A good practice to have harmonized Global SAP Security model
- Global security model, typically makes use of template roles, reused across global entities
- "Master & Derived" or "Template & Enabler" roles are commonly used in global security model to control org. authorizations across different entities

How does Fiori work in a Global security model?



Fiori in global security model

- Development Standards for Security
- Change Documentation
- Trainings
- Skill development
- Reporting & Governance



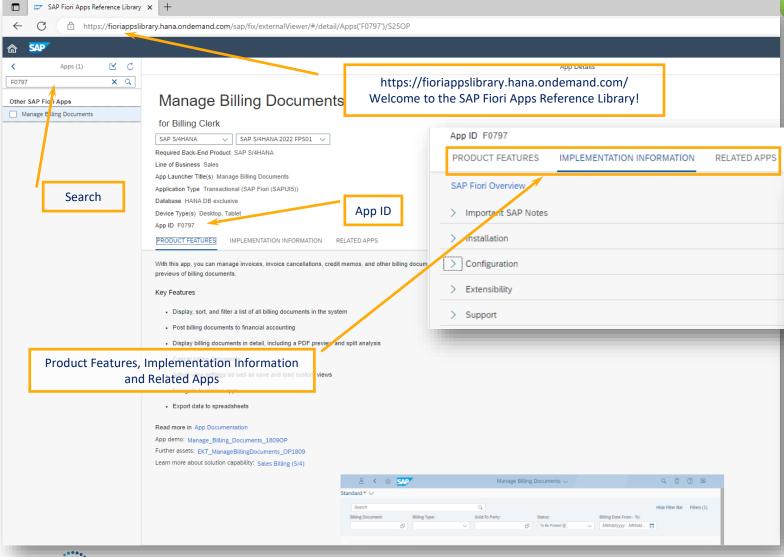
- Fiori Catalogs and Groups are attached to a master role
- Tiles/Apps are shared across all derived roles
- Tiles/Apps
 execution is
 controlled by
 authorizations in
 derived roles.



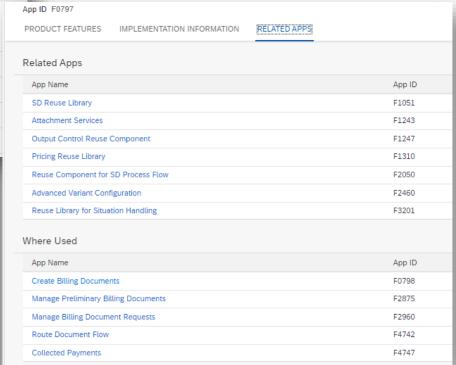
Fiori deep dive



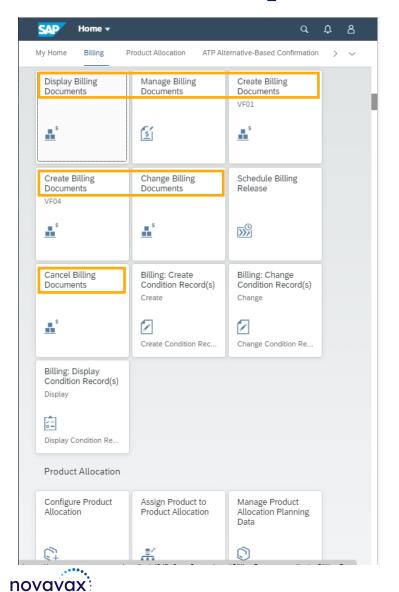
Fiori Reference Library



- Fiori Apps Reference Library
- Fiori App documentation in project/change request management system
- Look for version compatibility, dependencies, implementation information & notes



Fiori components

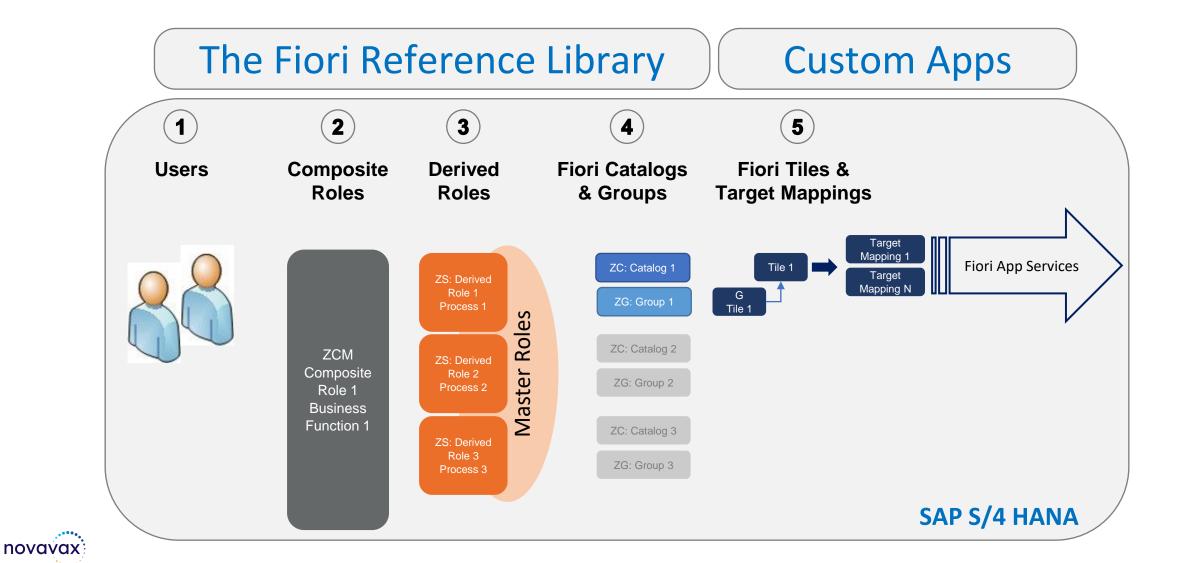


• Check Fiori content before deploying

- Watch for Tiles with same name
- Subtitle info not always present

		Ī	Туре	Cata	log /G	roup I	ID Ca	talog /	Tile or TM Title			Subtil	tle	Semantic Obje	ct Ac	tion		Tile Icon	
				CAT ZC_FI_AR_B			LING Billing												
		I	TILE ZC_FI_AR_			_BILLIN	NG Bill	ing	g Display Billing Docur					BillingDocument		displayBillingDocument		sap-icon://S4Hana/S0007	
		1	TILE ZC_FI_AR_BIL						Manage Billing Docu					BillingDocument ma				sap-icon://Fiori2/F0026	
			TILE ZC_FI_AR_BILL				_		Create Billing Docur					BillingDocumer		ateBillingDocumer			•
4						_BILLIN			Create Billing Docur		'	VF04		BillingDocumer		nageBillingDueList			S4Hana/S0007
			TILE ZC_FI_AR_BILL				_		Change Billing Documents									sap-icon://S4Hana/S0007	
			TILE ZC_FI_AR_BILL						Schedule Billing Rel					2		neduleReleaseJobs		ap-icon://	
			TILE ZC_FI_AR_BIL						Cancel Billing Docun					_				sap-icon://S4Hana/S0007	
		1	TILE ZC_FI_AR			_		ing	Billing: Create Cond			Creat		_				sap-icon://Fiori2/F0006	
			TILE ZC_FI_A			R_BILLING		ing	Billing: Change Con	lition Record(s)		Chang	ge	ZSO_VV32 cha		ange		sap-icon://Fiori2/F0006	
Туре		Catalog / Group ID Catalo				ile or T	M Title		Application Ty		App	Application ID			Semantic Object		Action		
CAT	ZC_F	I_AR_BILLING Billing)															
TM	ZC_F	_FI_AR_BILLING Billing) D	Display Billing Documents			TR		VF0				BillinaDocument	ngDocument displayE		llinaDocument	
TM	ZC_F	_FI_AR_BILLING Billing			j A	Application Log Messages			SAPUI5		/sap	p/bc/ui5_ui5/sap/nw_aps			ApplicationLog showDe		tails		
TM	ZC_F	C_FI_AR_BILLING Billing			j M	Manage Billing Documents			SAPUI5		/sap	sap/bc/ui5_ui5/sap/sd_cusin			BillingDocument manag		manage		
TM	ZC_F	_FI_AR_BILLING Billing) C	Create Billing Documents - VF01			TR		VF0	VF01			BillingDocument creat		createBi	eateBillingDocuments	
TM	ZC_F	C_FI_AR_BILLING Billing) C	Create Billing Documents - VF04			TR		VF0	VF04			BillingDocument manage		BillingDueList		
TM	ZC_F	C_FI_AR_BILLING Billing) C	Change Billing Documents			TR		VF0	F02			BillingDocument change		BillingDocument		
TM	ZC_F	_FI_AR_BILLING Billing) S	Schedule Billing Release			SAPUI5		/sap	sap/bc/ui5_ui5/sap/nw_aps			BillingApplicationJob schedu		schedule	ReleaseJobs	
TM	ZC_F	_FI_AR_BILLING Billing			C	ancel B	iling Doc	uments	s TR		VF1	VF11			BillingDocument cancel		cancelBi	lingDocuments	
TM	ZC_F	_FI_AR_BILLING Billing) Bi	illing: Cr	eate Co	ndition Record(s) TR			VV31			ZSO_VV31		create			
TM	ZC_F	C_FI_AR_BILLING Bill			Billing	ng Billing: (Change Condition Record(s)		TR		VV32			ZSO_VV32		change		
Т	ре С	atalog	/Gro	up II	D C	ataloo	/ Gr	Tile or	TM Title		Subt	itle	Sem	antic Object	Action		App	licatio	Application ID
GR					illing	g													
GR	PT Z	T ZG_FI_AR_BILLING		NG B	Billing		Billing: Create Condition R		ecord(s)	Crea	ate ZSO		_VV31 create						
		ZG_FI_AR_BILLING					Billing: (Change Condition	Record(s) Ch		nge ZSO_VV32		VV32	change					
_	_			_	Billing		Billing: Display Condition R		tecord(s) Di		ay	y ZSO_VV33		display					
-	_	ZG_FI_AR_BILLING		_	Billing		Schedule Billing Release				_		gApplicatio schedule		eReleaseJobs				
GR	GRPT ZG_FI			AR BILLING				Cancel Billing Documents					BillingDocument of		cancelBillingDocuments				
GR	RPT ZG_FI_AR_BIL			ILLIN	LING Billing		Create		Billing Documents		VF01	1	BillingDocument cre		createBi	eateBillingDocuments			
		T ZG_FI_AR_BILLI							Billing Documents		VF04		BillingDocument n		manageBillingDueList				
_			_AR_BILLING					Change Billing Documents					BillingDocum		changeBillingDocument				
_						_		Display Billing Documents								ayBillingDocument			
_				_AR_BILLING E					Manage Billing Documents				BillingDocument mar						
	.					9			g _ c calolle										1

The Complete Picture



Wrap up

Best Practices & Lessons Learned

- Leverage values delivered by SAP Fiori
- Enhance user experience by aligning launchpad to business processes
- Plan your UI Strategy, integrate with your security model
 - Identify your Role to Fiori Catalog/Group requirements and follow development lifecycle
- Update your security development & change management standards to include Fiori
 - Maintain Fiori App documentation
 - · Fiori consistency checks
 - Transporting Fiori content
- Leverage the Fiori Reference Library
 - Product Features, Implementation Information and Related Apps

- Give enough time to Plan and Design before you execution; Avoid Rework
- As you add Fiori to your landscape, budget for development, testing and maintenance efforts in your projects or operations
- Spend time on defining robust governance model and reporting solution
- Plan for team member trainings, skill development
- Ensure version compatibility, review implementation information and related notes
- Watch for App content, Tile names, information and all components
- SAP Patches impacting Fiori Apps
- Not a complete replacement to GUI



Thank You

Questions?

For questions after this session, contact us at JDakhawe@Novavax.com

