

Transform Incentive Planning & Budgeting with SAC & BTP

King Phil, Vice President - Strategy & Growth, Tek Analytics Karthik Addula , SAP Practice Lead, Tek Analytics

Agenda

- > Tek Introductions
- Executive Summary & Key Drivers
- ➤ Incentives Lifecycle Management Business process and Solution
- > TEK SAC Incentive Management Solution Success Story
- ➤ Review Use Cases / Application Features
- Solution Live Demo
- Questions & Open discussion





About **TEK**Analytics

Overview

Founded in 2012 and based in Chicago, IL

Leadership team consists of former SAP and IBM industry leaders.

100% Repeat business in past five years

80% Employee retention

Firm Fixed Price First Model designed to deliver the highest quality services within budget, scope and schedule.

Focused on Delivering SAP Services in S4/HANA, BW4HANA, SAP Analytics Cloud, HANA Side car and BI 4.2

Partnerships

- SAP Gold Partner
- NA SAP Analytics Partner
- Management cloud of Choice for the US
- SAPRun Partner
- SAPPress Authors and Bloggers & Advisory Counsel
- Amazon AWSCloud Partner
- Microsoft SilverPartner Network











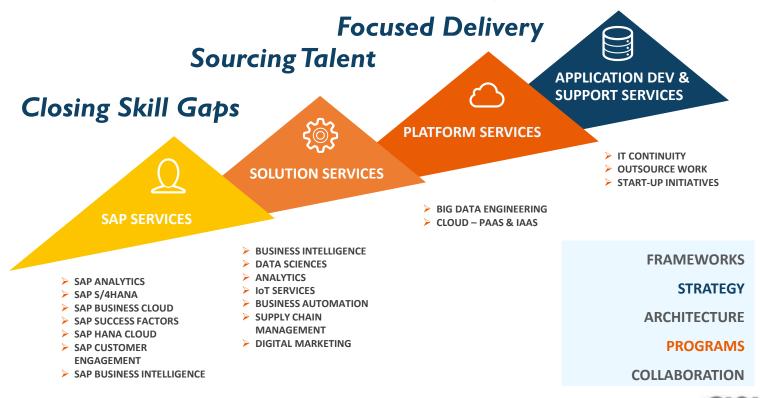




TEK SAP Offerings

Unlock the value of Digital Transformations & Investments

Operations COE







Executive Summary

The advancements in technologies in recent years including improvements in data and systems, analytics and automated workflows, providing an opportunity to plan and track ROI more effectively. Our objective is to design a solution that brings modern technologies in managing the full lifecycle of Incentives planning process.



Key Drivers

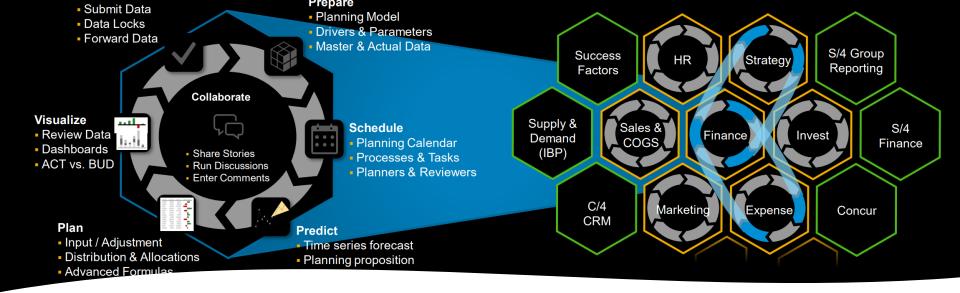
- Effective Budgeting planning ,Allocation of Incentives
- Integrated Financial Forecast and Accrual release
- End to End Incentive Lifecycle Planning Workflow
- Advanced Analytics and Modeling Capabilities
- Modernized Data & Technology Standards
- > Foundation for Future Data Analytics Platform

Pain Points

- Lack of insights, no 360 Degree view of data
- Multi source of truth and no what if s
- Poor usability and high degree of complexity
- Need for many disparate tools to complete all planning activities
- Poor analytical capabilities







SAC Planning Overview

- One stop solution for BI, Planning and Predictive
- Crowdsource Planning cycles
- Standard Business content to kickstart
- Integrated Machine learning and Predictive forecasting features





Enterprise Planning & Forecasting

INTEGRATED MASTER DATA





Margin Planner,
Profitability Manager &
Finance Teams

Incentives

MARGIN & PROFITABILITY PLATFORM



AI, Predictive, ML Calculation Engine, Cost Revenue, Margin, Forecasting

ΓΕΚ



SAP FICO, ICL, SPD, VCI/AFS, OMD.. Integrated Master Data

Planning & Forecasting
Lifecycle

Finance



Budgeting & Forecasts, Planned vs Actuals, Allocation Spreading...

WORKFLOW & COLLABORATIVE PLANNING

ADVANCED ANALYTICS CAPABILITIES



Sales Planning, Incentive Planning, Financial Forecast, Accrual release, Posting and Actual Reconciliation

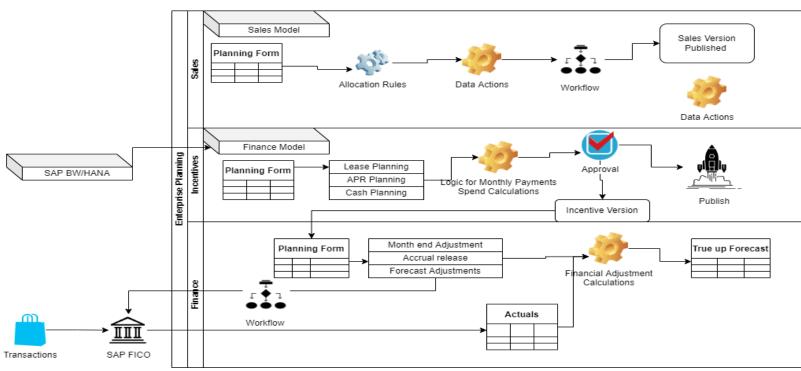
SECURITY & GOVERNANCE



SSO, Two Factor, Audit Tracks, Security, Data in Transit...



Planning Process flow







Tek Solution









INTERFACE





Business Users Inventive & Finance Planners, Sales Managers, Dealers ..

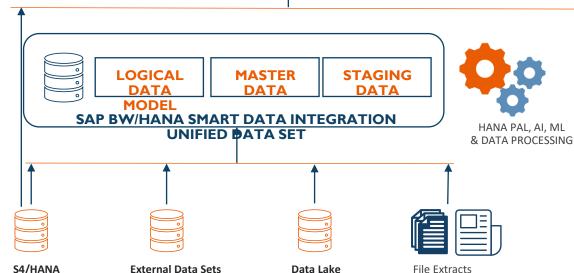
SAP BusinessObjects

Network Security FIREWALL

INFRASTRUCTURE SSO

Authentication Audit Tracking

Data Sources



SOLUTION PORTFOLIO

Incentives Program Master Data **Planning Reports** SAP Analytics cloud SAP BW / HANA SDA and BODS SAP Workflow

Planning & Publications Workflow Triggers Rules PIN, ISR IHS Data Harmonization Data Architecture & Governance Data Quality Data Feeding integration (ETL)





Application Features













Sales Planning

Incentive Planning

Financial Planning and Forceast

Accrual Release

Financial Reconciliation & Trueup Data export



Master Data & Hierarchy Maintenance



Publications





SAC Technical Features

Exception Aggregations

Allocations

Data Actions with waterfall calculations

Multi-Actions

End to End version management

Version Archiving Multiple Hierarchy roll ups





Use Cases & Application Features Delivered



Planning:

- Finance and sales planning
- Adjustments
- Sales Planning
- Dynamic Aggregations
- Master data maintenance



Workflow Features: Accruals Workflow, Actuals Workflow, Bulleting Workflow, General Workflow, Payments, Publication Workflow, Purple Folder Workflow, RTI Workflow



Artificial Intelligence
& ML Competitive
Analysis, Competitor
Analysis, Competitor
Volumes

 Process triggers, actions and business rules and automation Dashboards Custom
Dashboards: Forecast Vs Actual,
General Dashboards, General
Reporting, History, Inventory,
Planned Vs Actual, Profitability
Security Single Sign On, Data
Encryption Other Technical
Functions including: Data sources
ETLs, integration and master data
management UI /



Publication Features Bulletin Creator, Bulletin Distributor, Bulletin Viewer, Bulletins Non-Functional.



Features for Actuals Dealer
Inventory, Elasticity Calculation,
Loyalty/Lease Pull Ahead Actuals,
Margin Actuals, Model Lifecycle
Year, Penetration Actuals
Reconciliation, Spend Actuals,
Volume Actuals, Volume/Spend
Actuals



User Management: roles (Incentives Planner, Brand Manager, Profitability Manager, Sales Manager, Dealers), Dashboards and Planning template, Workflow



Data Feeds: Competitor Data Feed - APR Rates. Autodat. Market Share. PIN, ID Powers ISR, OMD/ICC Payments, FICO Payments/Accrual, Inventory, FICO Program Accrual, Sales Plan, Data Feed To Publication. Program Accrual, Feed To AFS, Feed To OMD/ICC, Bulletins Data Feed, Data Feed To RTI, Dat Feed To RTI. Standard Rates Data Feed, Tableau Data Feed. VIST Data Feed, Warranty Data Feed. Wholesale Fleet Sales, Wholesale Loaner Sales.





Campaign Effectiveness solution

Implemented Modern Platform for Trade Management & Campaign Effectiveness:

- Implemented a Incentive Budgeting and Planning solution.
- Integrated Sales, Finance Promotion Planning, Incentives Spend and Campaign Data Sets
- Delivered Executive and Financial Planning Dashboards for optimized promotional program evaluation with decision support models.
- Implemented mobile friendly data reports, that allowed users to export the results into the Compliance Reports by the click of a button
- Self-Service portal for new campaign and incentive program implementation.
- Established Predictive Modeling capabilities using Market Financial Data, Competitive Loan, Sales and Incentive data sets







DEMO











Contact:

TekAnalytics Inc,

955 N Plumgrove Rd, Suite A,

Schaumburg, IL 60173

+1-320-223-0478

Bharat.Sunkari@tek-analytics.com





Thank you for your time

Follow us on at @ASUG365



