SAP® S/4HANA Roadmap to the Intelligent Enterprise Savantis SAP S/4HANA Advisory Conversion + Implementation Services

Michael DiGiandomenico, President and CEO





Agenda & Introductions

SAP S/4HANA System Transition Overview

Analyzing and Selecting the best-fit strategy to SAP S/4HANA

SAP S/4HANA Transition Case Study

Building a strategic plan for a robust SAP S/4HANA Discovery Phase

Questions and Answers

10 mins. 10 mins.

10 mins.

10 mins.

15 mins.







Avoiding common detours of adopting S/4HANA

Business Issues



Unique roadmaps—Each SAP migration is unique due to customizations applied over time. There's no one single upgrade method that can be applied to all SAP migrations.



Business continuity — Business and system downtime with any transition option is unavoidable. Assess your company's tolerance to either extended cut-over outages or global deployment support early.



Data quality and security – Errors in data can quickly propagate across the SAP landscape. At the same time, data must be secure and comply with corporate and regulatory requirements.



Limited resources — SAP experts versed in migrations are hard to find, and people with experience leading SAP transformations are even harder to find.

Y	







Technical Difficulties


Traceability and governance – Many businesses that run SAP are heavily regulated and must maintain end-to-end auditability, traceability and governance.

SAP technologies — SAP incorporates many proprietary technologies that require extensive technical knowledge to design, build, test and deploy.

Complex dependencies — The SAP landscape involves multiple applications, each with dependencies that can slow the software development process.



Diverse platforms – SAP modernizations must run on a variety of platforms, such as cloud and mobile devices.



SAP RIG Regional Implementation Group

The RIG is currently supporting 100+ S/4HANA transition projects. And there are only a handful of on-schedule. on-budget projects around the globe.

Top 5 S/4HANA Conversion Challenges. Approximately one third of live clients underestimated the time, training, costs and customization involved in the S/4HANA transformation.



It took more time than expected



It required more training than expected



It costed more than expected



It required more customization



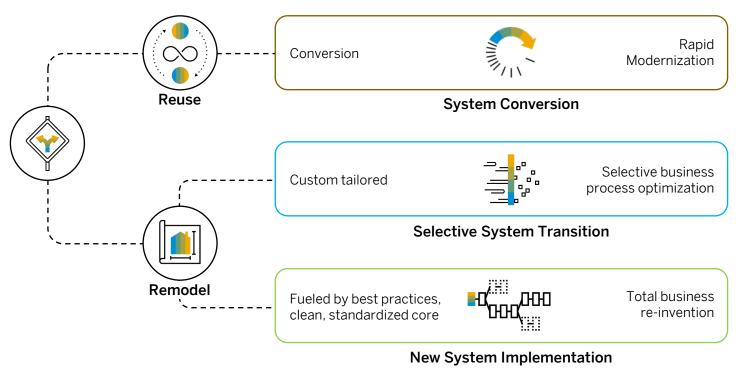
Difficulties integrating legacy systems



Plotting your course to the Intelligent Enterprise



Three Typical Paths to S/4HANA[®] Adoption



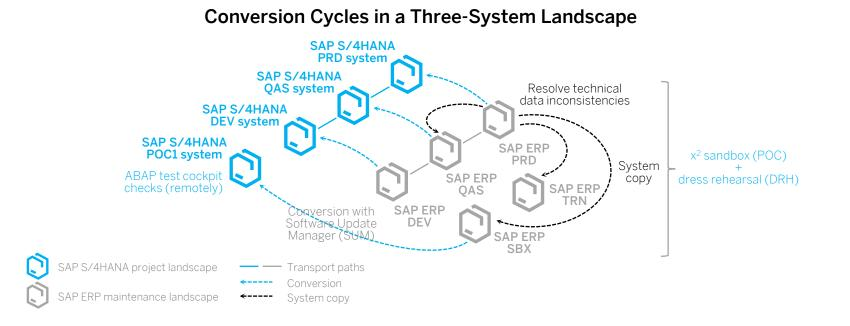
System Conversion. Update your enterprise core by converting your existing configured and customized deployment of SAP ERP ECC 6.x to SAP S/4HANA. This path can be accomplished on premise, or with a cloud hyperscaler such as Google Cloud, Amazon Web Services, or Microsoft Azure.

Selective Data Transition. This hybrid approach refers to more complex scenarios that go beyond the two standard options of system conversion and new implementation. It comprises options that increase the project's risk, effort, and complexity.

New Implementation. Choose this approach for getting a clean start along with an enterprise transformation. A new implementation can be performed on premise, in the cloud, or as a hybrid.



Reusing your configuration with a conversion



- System conversion is a well-developed process supported by tools and utilities provided by SAP for analysis and execution.
- A system conversion preserves your configuration, historical data, business processes, and custom code.
- SAP S/4HANA and the in-memory database operates very differently than past versions of SAP ERP.

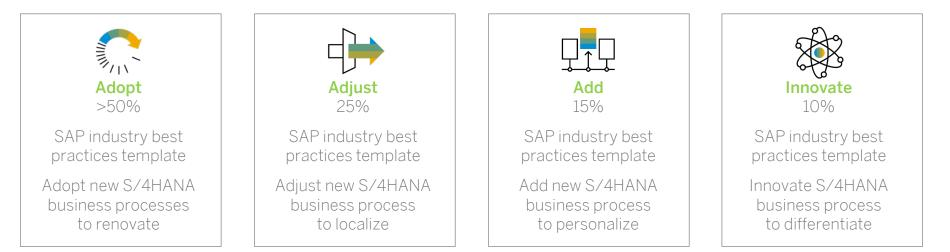
- A conversion is significantly more than an 'upgrade'.
- Simplifications items are changes to core functionality in S/4HANA from that of older versions of SAP ERP 6.x that have optimized and simplified the vast solution code base that has proliferated in the last two decades.
- The SAP Fiori[®] user experience (UX) is another significant step forward in providing the business user communities access to SAP S/4HANA.



••••••

Remodeling based on a new implementation

Using SAP Best Practices industry templates as a foundation for the future state solution means applying a fit-to-standard approach instead of starting from scratch or trying to reengineer an older design that was based on limitations rather than innovation.



There are three business-driven criteria for when customers prefer new implementations over system conversions.

- 1. When the underlying SAP solution no longer supports the current or future business models of the organization. This requires renovating the SAP solution to align with the new business models of the organization.
- 2. When intense business process re-engineering is required, e.g., consolidating the core business functions or processes that support the business.
- 3. When customers have over-engineered and over customized. In this case moving to a new clean-core is the better choice that will drive cost-savings and new agility across the enterprise.

In either case, a new implementation provides the ability to:

- Build the new system with a clean-core based on SAP Best Practices
- Roll out the new solution using a legal entity, country or brand-based deployment strategy rather than a more risky "big-bang" approach
- More easily leverage SAP cloud solutions
- Improve business agility based on a new standardized core
- Reduce costs associated with running highly engineered and complex SAP custom code





Selective Data Transition is an alternative to the New Implementation approach



SELECTIVE DATA TRANSITION

Selective Data Transition allows you to selectively re-use parts of your existing ERP solution while re-designing other parts simultaneously. Typically, this is done by application area, e.g., re-using the logistics configuration but re-designing the finance area. As shown in the diagram, a Shell Conversion is used when most of the solution and processes can be re-used. A Mix and Match strategy is used when the majority of the solution should be re-designed.

As its name implies, this approach involves transferring data from one or more existing ERP solutions to a new S/4HANA solution. The data selectively transferred can include:

- ABAP repository of objects and developments
- Configuration (customizing) data
- Master data
- Transaction data (open items and a timeslice of historical closed items, e.g., 2 years).

There are two common approaches to create a target system with Selective Data Transition. The Shell Conversion strategy and the Mix and Match approach. In a Shell Conversion, a shell copy of a production system is made without master and transaction data and is converted to SAP S/4HANA. In Mix and Match, a new S/4HANA install is created and then elements of the existing configuration and ABAP repository are transported or manually transferred. Both scenarios require data migration to follow including master data



© 2022 Savantis Solutions, LLC and ASUG Confidential | 8

Reuse + Renovate = New S/4HANA Shell

If your existing SAP ERP 6.x system is relatively standard, still fits your company's business models and contains controllable custom code, you may choose to investigate an alternative approach to transition, called the Shell Approach.

In this scenario, you are seeking more immediate business value from the transition by reusing your assets in the source system and simultaneously renovating selective core business functionality by implementing from scratch in areas where you need immediate innovation to support differentiating capabilities.

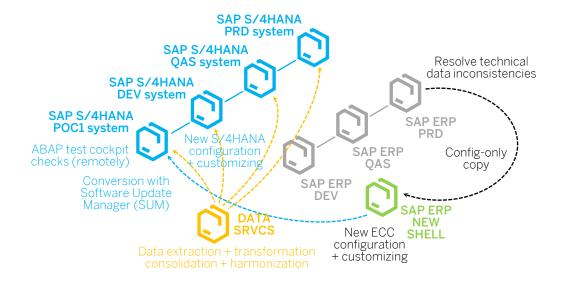
- 1. Perform a new shell creation from your source SAP ERP 6.x system
- 2. Execute base customizing and configuration in the shell system
- 3. Execute a standard system conversion of the source shell system
- 4. Perform additional S/4HANA customizing and configuration changes to implement the differentiating capabilities.
- 5. Load harmonized master data, open items and historic data from the S/4HANA Migration Cockpit.



The term open items stands for financial open items, but it also includes balances, stock, open sales and purchase orders and other business objects. More generally, it refers to the initial dataset required to start business operations.

HISTORIC DATA

Historic data means completed and closed transactional data, e.g., fulfilled and fully billed sales orders, purchase orders and plant maintenance orders, as well as partially closed documents, for example, partially delivered sales orders.

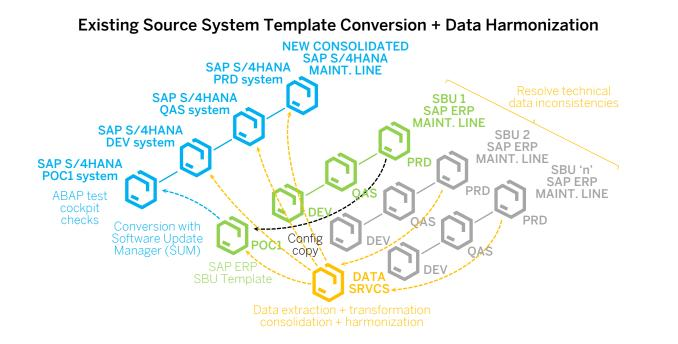




OSUG

Consolidating SAP landscapes

The primary business driver for a selective data transition approach is consolidating instances of SAP into a single platform that drives business process centralization and standardization most commonly found in MA&D.



- Implementing a new SAP S/4HANA system based on an industry best practice solution followed by loading harmonized master data and open items from all source systems or,
- Converting one of the source systems that is a best-fit template for the enterprise and loading harmonized master data and open items from the other source system into the new consolidated instance (depicted above).

If you require historical data from numerous SAP ERP source systems, the selective data transition approach is your best fit option.

BUSINESS DRIVERS OF HISTORICAL DATA

In selective data transition programs, three guiding questions help to determine historic data conversion:

I. What data is absolutely required to start your business operations?

You need to have absolute clarity about what business objects you need and why.

2. How well do you understand the mechanics of data migration?

SAP S/4HANA migration cockpit uses standard application logic to provision the data. The Software Update Manager (SUM) tool applies software vendor logic to convert the data in place during a system conversion.

3. Would you rather spend project budget on innovations or data migration? When migrating historic data, the extra cost comes not only from the specialized services you need, but also from extensive testing that is required for complex selective data transition scenarios.



Savant's Where the best build Intelligent Solutions

Analyzing and Selecting the best-fit strategy to SAP S/4HANA



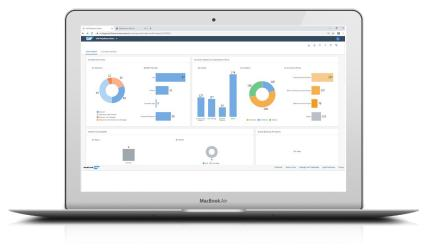
......

Modernizing your ERP to the intelligent core

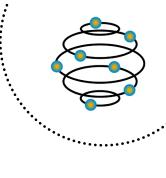
You no longer need to wonder how SAP S/4HANA can benefit your company. By assessing the configuration and usage of your existing SAP software investment, these free, personalized tools increase the confidence you need to deliver a business case and technical deployment plan for SAP S/4HANA.



First, build your business case with SAP Business Scenario Recommendations. The service uses your SAP software usage data to identify business processes that can be transformed with SAP S/4HANA.



Then, you can plan your move with the SAP Readiness Check tool for SAP S/4HANA. Based on your usage and configuration data, the tool guides you through topics such as custom code adaption, add-on compatibility, sizing of SAP HANA, and recommended SAP Fiori[®] apps. You can plan your move to SAP S/4HANA with the immediate, personalized insights delivered through this tool.



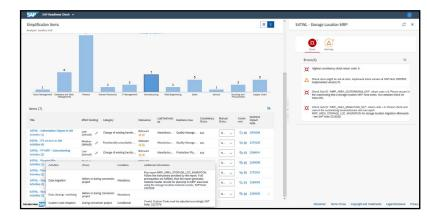


Addressing simplification items

Simplification items per functional area provide the details for step-by-step remediation based on your system's specific configuration.



Simplificatio	Activities	Phase	Condition	Additional Informa	tion		ΞV	S4TWL - ASSET ACCOUNTING	53
Anahola: Southop	Business Decision	onversion project	Mandatory	Decide about futur	re ledger approach '	for asset accounting.		Strife Baser Accounting	10
Items (27)	Process Design / Bluepr	Before or during conversion project	Mandatory	Create blueprint fo in SAP SMHANA	or required Asset Ac	counting configuration	9		
Tide	Customizing / Configuration	During conversion project	Mandatory		ing and configuration in migration and for the in SAP SMEANA.		m Business Impact Note	Errors Warnings	
SITWL - ASSE	Custom Code Adaption	During conversion project	Mandatory		m code adaption re and SAP note 22700			Errors(15)	-
Activities (10)	Interface Adaption	During conversion project	Mandatory	Adapt or replace of methods.	bsolete or changed	legacy data transfer	5 (0) 2270388 >	O Highest consistency check return code: 8	
S4TWL - Amou Activities (4)	Data cleanup / archiving	Before conversion project	Optional		l asset accounting d error corrections an ime.		5 (0) 2020054	Check Sub-ID: "FLAA, CUST, DEPRCHART	", return code = 8. Inval
S4TWL - CASH Activities (5)	Business Operations	During conversion project	Mandatory	Execute year-end	and month-end clos	sing activities.	5 (0) 2870766	assignment of chart of depreciation GDE to See note: 2618023	company code RECO -
SETWL - CASH	Data correction	Before or during conversion project	Mandatory	Check and correct the conversion.	inconsistent data w	which is relevant for		Check Sub ID: "FL_AA_CUST_ACCOUNT".	return code = 8. In the
Activities (3)	Data migration	During conversion project	Mandatory	Perform data migr	ation to new SAP S	AHANA data model.	5 (0) 2270400	 case of posting control 3/Posting Depreciat account carnot be managed as a balance info. choose "Drick Consistence Details". 	theet account. For more
S4TWL - COST Activities (8)	User Training	During conversion project	Mandatory	Inform users about	t changes in Asset A	Accounting.	b (0) 2270419		
S4TWL - Conve Activities (7)	rsion to SHIHANA Lo	w efault) 🥓 Change of existing	un Relevant	Finance Cost N	Arrage 2	S New V	Ry (0) 2352303 >	Check Sub-ID: "FL_AA_CUST_DEPRAREA_ = 8. One or more parallel depreciation area currency areas. For more inflo, choose "Che See note: 2518023	s are missing for paralle
S4TWL - Credit Activities (8)	Ri (d	sessment rquired	ia Relevant	Finance Advan	ced FL NVA	New 🗸	(3) (0) 2270544	Check Sub-ID: "FLAA_CUST_DEPRAREA", Periodical APC posting is active in one or m but is no longer supported. For more info, o Details'	ore depreciation areas.
S4TWL - Currer Activities (4)	ncies in Universal J Lo (d	efault) / Change of existing (un Relevant	Finance Accou	nting a NIA	New 🥪	(0) 2344012		
S4TWL - DATA Activities (1)	NODEL CHANGES Lo	w Plault) / Change of existing	un Relevant	Finance Accou	nting a NIA	New 🧹	R) (0) 2270333	Check Sub-ID: "FLAA_CUST_DEPRCHART assignment of chart of depreciation 0DE to See note: 2618023	", return code = 8. Inval company code RERF -
S4TWL - DATA Activities (1)	STRUCTURE CHA. Lo (d	w efect) / Change of existing (un Relevant	Finance Accou	nting a NIA	New 🐱	€j (0) 2270387	Check Sub-ID: "FLAA_ASSETCLASS", return more asset classes, the parallel depreciatio	n code = 8. For one or
S4TWL - Deter	mination of default Lo	w Change of existing	un Relevant	Finance Finance	sial Op NIA	New 🗸	(0) 2468294	more info, choose 'Check Consistency Deta	ils' See note: 261802



Simplification Item Catalog	Knowled	ige Base 🔍 Enter search term		5 0	8 ⁸ Savards Basis (\$0020816114)	
		Simplification	n Nem 🗸			
SI2: Logistics_PP-MRP						
Title: S4TWL - Storage Location MRP						
LoB/Technology: Manufacturing						
Bussiness Area: Production Planning						
Application Area: Logistics - PP Business Impact Note: 2268045						
Source Release Target Release Check Source Validity From (Prod)	Application Component Piece List Target Sof Source Validity From (Stack)		auroe Validity To (Prod)	Source Validity To (Stack)		
SAP ERP 6.0	Initial Shipment Stack					
SAP SERVANCIALS 1503	Initial Shipment Stack					
SAP SHINANA 1610	Initial Shipment Stack	3	AP 5/4HANA 1610	02 (05/2017) FP		
TARGET RELEASE	Target Validity From (Stack)	Target Validity To (Prod)	Target Validity To (Stack)	Category		
SAP SIGNANA, on premise edition 1511	Initial Shipment Stack			Functionality unavailable	(alternative exists)	
CHECK						
Relevance Check						
					AND O Or	
MARD (Table)						

SIMPLIFICATION ITEMS

To enable SAP customers to better plan and estimate a conversion to SAP S/4HANA, SAP has created a "simplification list" where they have described the detailed functional changes from past versions of ERP to the new S/4HANA solution capabilities.

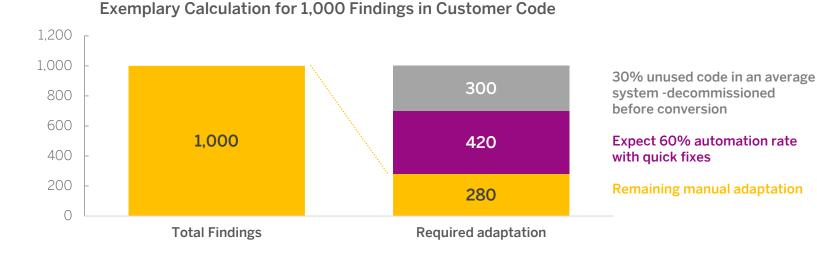
The simplification list is a collection of items that focus on what needs to be considered during a conversion project. The SAP Readiness Check for SAP S/4HANA displays the items that are relevant for your specific SAP ERP 6.x system conversion to SAP S/4HANA. The simplification items are identified according to factors such as transactions used, customizing, and tables. The simplification items are one of the most important means of preparing your move to SAP S/4HANA, and enable you to do the following:

- Display the S/4HANA simplification items that are relevant for your SAP ERP and reference related project activities to organize project efforts.
- Focus on the most important activities first, e.g., which business decisions are to be made and which tasks can be performed now on SAP ERP 6.0.
- Filter for mandatory and conditional activities to ease project planning and organize work by setting statuses.
- View an effort ranking of simplification items that is based on previous project experiences.

		╧
_		
2	2	
		╘



Guiding principles to custom code remediation



Custom Code: Rethink and Clean Up, Not Just Rework

Over the past years, many long-term SAP customers have heavily extended and modified their SAP solutions. There are SAP ERP systems with a few million lines of custom code.

Take the transition as an opportunity to clean up your system. Put "clean core" and "zero modifications" on the list of your project's goals and ensure that all impacted custom code objects are either adapted or deleted during system conversion.

The custom code workstream should have these three major work packages:

- Remove unused code, and automate manual code
- Review modifications, clones, and implicit enhancements

Source: SAP and ASUG, Mapping Your Journey to SAP S/4HANA, March 2020

Removing Unused Code

In an average SAP ERP system, 30% to 60% of custom code is never executed in the production system. Use ABAP Call Monitor statistics and the "Custom Code Migration" SAP Fiori app to remove unused code upon conversion. This step is now technically integrated into the conversion process and makes the execution very easy. Keep collecting the data with usage procedural logging (UPL) if you already have it active. Alternatively, activate the ABAP Call Monitor and enable aggregation of statistics in the production system as soon as possible to have a reliable data set by the time of system conversion.

HIGHLIGHTS OF THE ABAP[®] PROGRAMMING LANGUAGE

- Simplified and enhanced ABAP[®] syntax with in-line declarations, advanced table operations, and JSON support
- Broader coverage of the SQL standard, code push-down support, and flexible consumption of core data services (CDS) modeling entities and roles
- SAP HANA[®] centric development with CDS views and code breakouts with ABAP-managed database procedures
- ABAP channels and daemons for realtime events, support for industrial IoT scenarios and machine-to-machine (M2M) communication

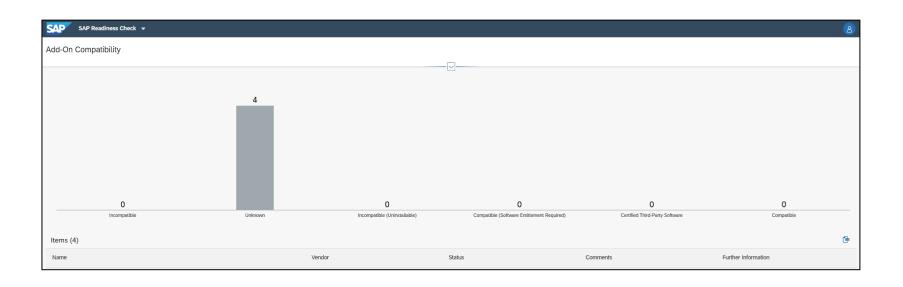
{;}
JSON

OSUG

SAP add-ons and partner system integration

Using the SAP Readiness Check 2.0 well in advance of the project start helps teams plan for remediating installed add-ons. The technical architecture team has access to the installed catalog of add-ons that will require additional answers to the following questions:

- Who is the add-on's vendor? Is it SAP or an independent third-party software vendor?
- Is the add-on's compatibility with SAP S/4HANA confirmed by the vendor (or certified by SAP), and if so, for which SAP S/4HANA releases?
- Is the add-on functionality still required?
- Is a corresponding functionality available in SAP S/4HANA?
- Is there an upgrade or uninstallation package available for this add-on?



SAP ADD-ONS

Compatibility of Add-Ons and Business Functions

Add-ons must be validated for compatibility with SAP S/4HANA before you can start a system conversion of your SAP ERP. The same applies for business functions. You can do the following:

- View the number and compatibility of existing add-ons and business functions.
- Manually select a compatibility category for third-party add-ons and add comments to listed items.

For the add-ons provided by SAP or sold through SAP's price list, you can request the current status and the compatible versions directly from SAP. For add-ons provided by other software vendors, you should establish contact with these providers and inform them about your plans to convert to SAP S/4HANA and ask for a compatible version. The sooner you do so, the more time the vendors will have to respond accordingly.

You can check the current certification status of your add-on in the Certified Solutions Directory. And depending on the answers to the questions above, formulate a plan about how to deal with each of the installed third-party add-ons.



Actioning data inconsistencies

The SAP S/4HANA Readiness Check 2.0 report provides analysis of your SAP ECC 6.x system readiness for S/4HANA conversion. The report contains data inconsistencies per functional area that must be remediated prior to S/4HANA conversion.

siness Process Discovery	
ortant additional information can be fou	nd here:
cess Automation Transactional Bac	log Non-Standard Order Types
lll Key Figures	✓
	Open Overdue Documents / Items Older Than 365 Days
Open items FI-GL	
Overdue open items FI-AR (customer items)	190K
Overdue open vendor items FI-AP	186K
Production orders overdue for deletion flag	23K
Purchase requisition items open & overdue	378
Purchase order items open & overdue	327
Shipments within certain status	70
Sales orders open & overdue for delivery	3
	L
Inbound deliveries overdue for GR	
PM/CS orders overdue for deletion flag	

It is common for many SAP customers to have open items in their SAP ERP systems that span fiscal years in finance, sales and distribution, materials management and production planning. In addition to providing new features and functionality as well as technological advances, S/4HANA conversions also provide the opportunity to cleanse historic data and archive past fiscal year data to reduce large SAP ERP tables that have not been maintained. Additionally, data cleanup is the required prerequisite to data archiving, as open items cannot be archived and is critically important to new S/4HANA conversions. The new in-memory platform is sized by SAP HANA database size and places data in-memory for rapid retrieval and presentation to business users. When you embark on a long journey, you usually don't pack heavy!

DATA INCONSISTENCIES

Get a list of key figures for a selection of business process improvements of SAP solutions, for example, the number of overdue documents that can be closed and archived. Reducing unnecessary data and cleaning up potential issues smoothen the conversion to SAP S/4HANA. However, issues displayed here usually don't block the technical system conversion process. The following features are available:

- **Process automation:** Evaluates your process efficiency of back-office processes by making the degree of automation transparent when creating business documents.
- **Transactional backlog:** Provides an overview of old open and overdue business documents that must be worked on before they're archived and migrated to SAP S/4HANA. Additionally, if they are unnecessarily migrated, these key figures can also have an impact on SAP S/4HANA topics such as fast closing, MRP planning, and inventory optimization.
- Nonstandard order types: Enables you to understand your potential to reduce complexity and further harmonize or even standardize business processes. See how many different document types have been customized and whether they're used in the current business solution.





Transforming finance and data quality migration

Finance is one of the larger simplification improvements delivered by SAP S/4HANA that requires significant preparation, planning and execution in the conversion process. The expansive finance and controlling tables in SAP ERP 6.x have been significantly reduced and simplified to deliver business processing and run-time optimization. The below areas and activities are paramount to S/4HANA-enabled transformation.

New Configuration

- General Ledger
- Accruals
- New Asset Accounting
- Controlling-COPA
- Material Ledger
- House Banks
- Credit Management-FSCM

- **Data Migration**
- Merge GL accounts and cost elements
- Enrich transactional data
- Migrate data into
 Unified Journal
- Migrate Material Ledger data
- Migrate Material
 Ledger order history

Finance

Data

Migration

Run initial depreciation calculation Migrate General Ledger

• Migrate aggregate deltas

- allocations
- Migrate House Banks
- Migrate Credit
 Management FSCM



 Final Reconciliation, Consistency Check and Activation FINANCE

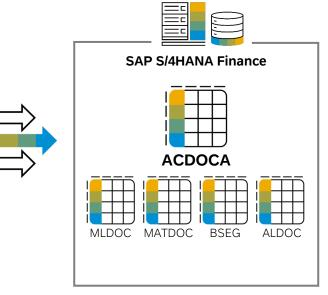
The SAP S/4HANA for central finance foundation solution has been explicitly designed for the needs of enterprises that have multiple ERP systems in their landscape, as well as a central finance and controlling department serving all business divisions. The capabilities of the solution make it a perfect fit for a divisional setup with operational finance on the divisional level, and central financial reporting and consolidation on the corporate level.

Architecturally, SAP S/4HANA for central finance foundation comes into the landscape as a new, additional SAP S/4HANA system that receives financial transactions replicated from other SAP and third-party systems. In a typical setup, multiple source systems are connected to an SAP Landscape Transformation Replication Server, which is connected to one SAP S/4HANA for central finance foundation system.

However, the perception of SAP S/4HANA for central finance foundation as a "first step" in a transition to SAP S/4HANA in just any landscape is misleading. In particular, companies with a single SAP ERP instance should retain their landscape design and focus on the standard options.



SAP ECC 6.0 FICO Tables

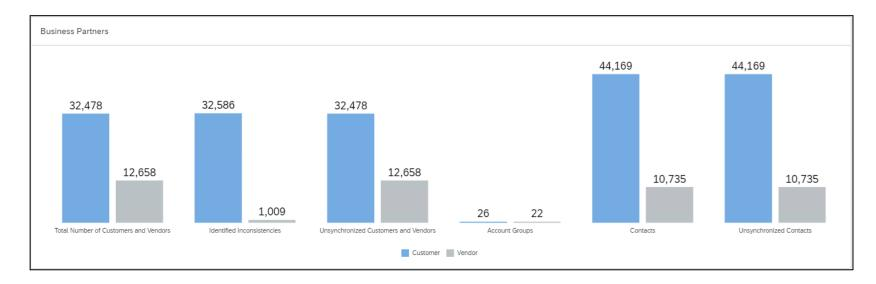




Converting to business partner CVI

Get an overview of the master data for your customers, vendors, and contacts that needs to be synchronized before your conversion to SAP S/4HANA. This topic indicates the expected efforts to activate and execute the Customer/Vendor Integration (CVI) in your SAP ERP system in order to convert your master data to SAP Business Partner in SAP S/4HANA. This topic enables you to see the following:

- The total number of your customers, vendors, and related contacts with the identified data quality issues (inconsistencies) in your master data
- The number of unsynchronized customers and vendors in the backlog for CVI in your SAP ERP system
- The number of unsynchronized contacts that need to be synchronized, together with the customers and vendors that are linked to the contacts
- The number of "Account Groups", which indicates the degree of data complexity
- The number of customer-specific enhancements for the most important tables



BUSINESS PARTNER CVI

Get an overview of the master data for your customers, vendors, and contacts that needs to be synchronized before your conversion to SAP S/4HANA. This topic indicates the expected efforts to activate and execute the Customer/ Vendor Integration (CVI) in your SAP ERP system in order to convert your master data to "Business Partner" in SAP S/4HANA. This enables you to see the following:

- The total number of your customers, vendors, and related contacts with the identified data quality issues (inconsistencies) in your master data
- The number of unsynchronized customers and vendors in backlog for CVI in your SAP ERP system
- The number of unsynchronized contacts that need to be synchronized, together with the customers and vendors that are linked to the contacts
- The number of "Account Groups" that indicate the degree of data complexity
- The number of customer-specific enhancements linked to your most important tables





Assessing business and system downtime early in the transition lifecycle



Phase	Work Packages	Timing		
	Preparation			
	EXPORT			
Technical	Movement		s	
AWS Cloud	IMPORT	XX hours	Total Elapsed Time X days	
Migration Project	Post processing step	nours	e	
Project	Functional check		<u>]</u>	
	Client functional check		ed	
	Extraction			
	Configuration			
SAP ECC	Check	XX	otal	
Patching Project	Pre-processing	hours	⊢	
Filipeci	Execution			
	Post-processing			•
	Run Readiness Checks			·
S/4HANA Conversion	Apply SAP Notes/Man Config	xx		
Functional	Manual CVI Intervention	hours	days	
Pre-Conversion	Dup El Doporte tor Validation		da da	
	Validate 'Green' Readiness Checks		Total Elapsed Time X	
	Extraction		l ⊒	
	Configuration		sed	
S/4HANA	Check	XX	aps	
Conversion	Pre-processing	hours		
Execution			ota	
	Post-processing			
ATC / Func. Config	ATC Custom Code Transports	XX		
Transport Loading	Functional Team Config Transports	hours		

Phase	Work Packages	Timing
	B2B eCommerce	
	Partner System 1	
3 rd Party	Partner System 2	XX
Partner Systems	Partner System 3	hours
Enablement & Integration	Partner System 4	nouis
	Partner System 5	
	Partner System 6	
Solution Managor 7.2	Managed System Config	XX
Solution Manager 7.2 Enablement	System & Job Monitoring	hours
Lindblement	Central User Administration	nouis
	Data Quality Review	xx
Record-To-Report	Transaction & Balance Migration	hours
	Post Migration Validation	nouis
	Data Quality Review	xx
Forecast-To-Produce	Transaction Validation	- hours
	Key Development Validation	nouis
	Data Quality Review	xx
Source-To-Pay	Transaction Validation	- hours
	Key Development Validation	nouis
	Data Quality Review	— xx
Order-To-Cash	Transaction Validation	- hours
	Key Development Validation	nouis
	Set No. Ranges Intervals	xx
CVI Setup	Data Quality Review	- hours
	Key Development Validation	





Building a strategic plan for a robust SAP S/4HANA Discovery Phase

Asking the right questions is a good start

Depending on your adoption scenario, you may choose to deploy SAP S/4HANA by either reusing your existing system configuration or remodeling it with a selective transition or new implementation.



Do current business process configuration support your long-term strategy? Strategic redesign of the business processes suggests a new implementation.



Can you adopt SAP Industry Best Practices or will you reuse past customizations? A move to standardization brings agility, suggesting a new implementation.



Is your move to SAP S/4HANA driven by the business or IT? IT-sponsored projects are typically conversions which lay the foundation for incremental innovation projects driven by the business.



What is your preferred deployment approach, e.g., global big bang v. regional phased deployments? Understanding your organization's tolerance for another multi-year global deployment is a deciding factor on your ability to garner stakeholder support and the financial budget to deploy.



Can you convert from SAP ERP to SAP S/4HANA in a single step? Single-step conversion is possible for SAP ERP 6.x (any enhancement package) single-stack, unicode system. However, systems that don't fulfill this criteria have likely had little maintenance. If the system can't be converted in a single step, a new implementation is likely a better choice.



Do you require previous transactional data in the new

system? The requirement to retain all data in the system is a very strong indication for conversion. Alternatively, consider a new implementation while re platforming your current SAP ERP data on commodity hardware or leveraging data retention solutions.

•••••



Are landscape consolidation and process

harmonization key value drivers? Consider a new implementation and consolidate the required configuration and data into that new system.



Do you have a high or low number of interfaces to other systems (SAP and third-party)? The higher the number of interfaces, the stronger the case is for conversion.



Can your company sustain a multiyear innovation plan with incremental innovations? If incremental innovation is part of your company's philosophy, a system conversion followed by innovative projects will lead to the desired outcome. If you are uncertain whether a multiyear innovation plan can be sustained, a new installation is the only chance to harvest the full value.

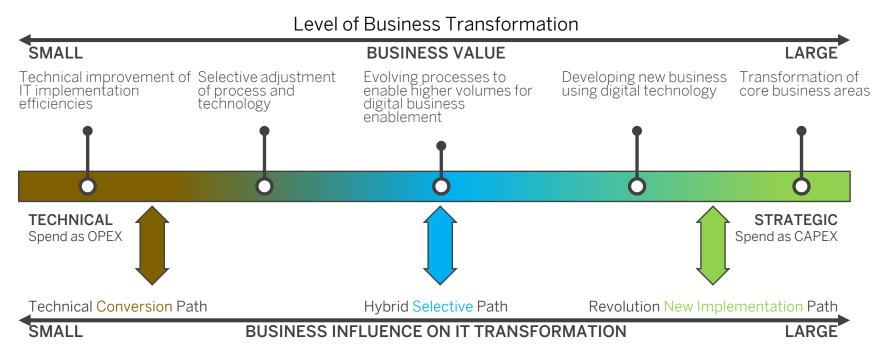
Source: SAP and ASUG, Mapping Your Journey to SAP S/4HANA, March 2020

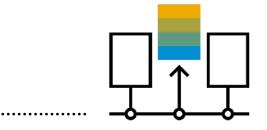


Selecting your best-fit approach

The way you plan and execute the SAP S/4HANA program will substantially influence your ability to adopt next-generation business processes and use the new capabilities of SAP[®] products.

GOALS & MOTIVATION OF AN SAP S/4HANA TRANSFORMATION







Comparing Transition Strategies

Selective Data Transition should be considered when organizations need to:

- Go live in phases (e.g., by country or business unit).
- Reduce re-implementation effort by re-using some application areas (e.g., logistics), while re-designing others (e.g., finance).
- Reduce risk of a global big bang go live.
- Split or merge existing SAP ERP instances. (e.g., carve-out application areas or companies and implement on a separate instance).
- Leave behind large amounts of old data to reduce the duration of conversions and cutovers. This is an alternative to doing a large data archiving project followed by a system conversion.

	System Conversion	Selective Data Transition	New Implementation
		Shell Conversion Build from Scratch	
Process Reengineering	Simplification items adopted during project. Innovations performed after conversion.	Process changes possible in selected areas. Org structure changes possible. Extensive changes possible.	Fundamental process re- design including org structures
Data Cleansing	Optional archiving (probable) prior to the project. Data inconsistencies must be remediated and repaired.	Selection of active data. Cleansing on-the-fly possible.	New data construction, fully cleansed for new design and functional areas.
Data Transformation	Only mandatory changes are adopted.	Structural and field mapping possible. Structural and field mapping	New data construction, fully cleansed for new design and functional areas.
Phased Go Live	Full system conversion at time of go live. Phased deployments are not possible.	Possible and fully supported (per company code) (per company code)	Possible and fully supported (per company code)
Historical Data	Full production system transactional and master data conversion.	Org unit, functional area, time-based are options.	Only master data and open items are converted. Can be combined with certain SDT approaches/objects.
System Split or Consolidation	Not supported.	For either split or consolidation scenarios.	For either split or consolidation scenarios.



Preparing for a successful transition project

Wave 1

- **1** Explore SAP S/4HANA transition strategies, concepts and options
- 2 Develop a high-level discovery phase strategy and plan
 - Conduct SAP technical and business process solution assessment
- 4
- Enable Solution Manager ALM processes and disciplines
 - 5 Run and playback SAP Readiness Check including detailed simplification items and custom code assessment

Wave 2

- 6 Conduct master data and historical transactional data analyses*
- Analyze functional area changes to org structures, processes, custom code, data and job roles
- Assess data archiving potential to ready your company for in-memory*
 - Assess key partner system integrations and system add-ons
 - Understand transition deployment options and impacts

Wave 3

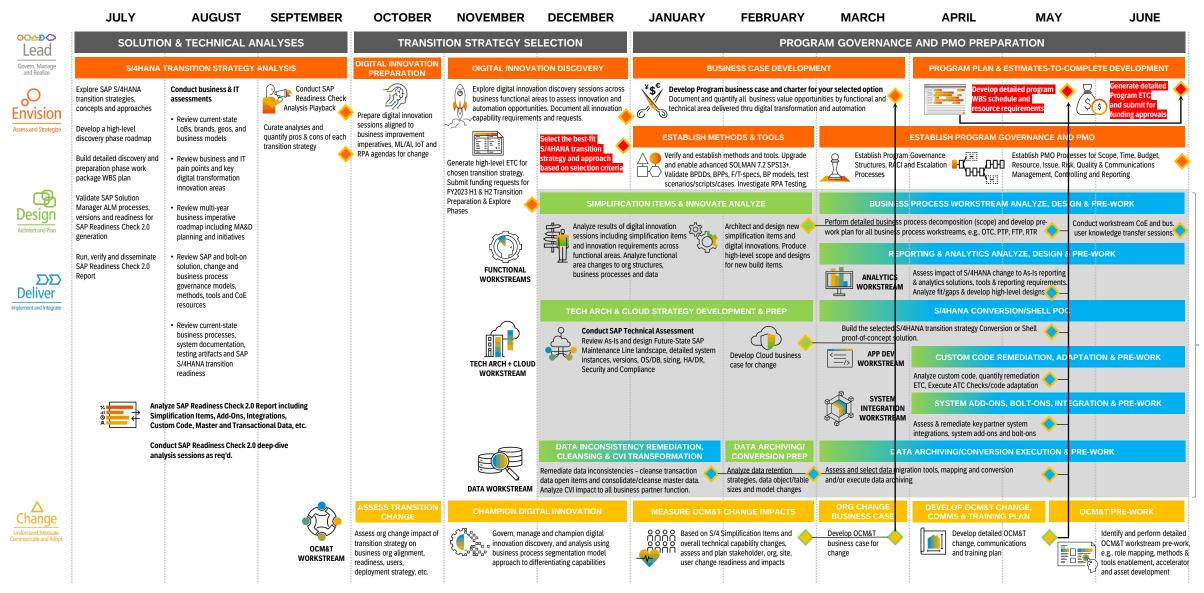
- **11** g
- Curate all analyses and quantify the pros and cons of each transition strategy
- 12

Select the best-fit approach for your company

- 13
- Build a transition proof-of-concept and perform digital innovation discovery sessions
- 14
- Develop your business case and program charter for your selected option
- 15
- Generate estimates to complete your chosen transition strategy and submit funding requests
- * Key Discovery Phase analyses that will likely create the need for short-term projects prior to the formal kick-off of the transition program that address master data consolidation, transactional data cleansing and remediation, and data archiving.



SAP S/4HANA Discovery and Preparation Roadmap



ECTED SE STRATEGY UPON **WORK IS**

SAP S/4HANA transition case study

Global Discrete Manufacturer selects Savantis to prime an SAP ECC 6.0 EhPO cloud-to-cloud system migration and S/4HANA 2020 system conversion program. The program charter is to migrate to an AWS Cloud platform and reinvent their business processes by adopting the SAP S/4HANA Intelligent Enterprise core. This multi-year global program spans 23 world-wide production sites and includes three progressive go lives.



MIGRATE

Migrate SAP ECC 6.0 EhPO system on outdated hardware from hosted environment to a new Amazon Web Services Cloud platform.

РАТСН

<u>ک</u>

Given the SAP system age and lack of maintenance, certain components must be patched to a minimum technical level in order to convert in one step to S/4HANA 2020.

CONVERT

The selected transition strategy of a conversion will transform the core to SAP S/4HANA 2020, including Finance and other key simplification items, and remediate all custom code.

RE-INVENT

The final phase will be to re-invent differentiating business capabilities through the implementation of SAP intelligent technologies, such as loT and machine learning.



asug

© 2022 Savantis Solutions, LLC and ASUG Confidential | 25

Keys to our successful start

Ample time to perform the Discovery Phase.

It's incredibly important to spend time in the Discovery phase to work through all the analyses to reduce 'unknowns' prior to formal project kickoff.



Enable your ALM solution early. SAP Solution Manager 7.2 supports countless transition steps offering tools to support project tasks, such as business process documentation, test management and collaboration.



Audit your system assets early to support the new solution. Assess existing SAP system documentation, such as technical specs and test scripts early to backfill gaps in key assets before the S/4HANA conversion begins.

Stand-up Proof-of-Concept solutions early.

Proof-of-Concept (POC) systems are a great risk mitigation strategy to uncover issues early in the lifecycle. Consider multiple POCs to further accelerate the conversion process.



Cleanse your system. Many customers have historical data that is in open status that will sometimes prevent conversion, and always prevent data archiving.

Archive your historical data. The technical sizing of your new SAP HANA database is based on in-memory DB size in terabytes. And when moving to the cloud or converting, business and system downtimes are based on the active DB size. Thus, its paramount you reduce the system size anyway possible to save time and money.

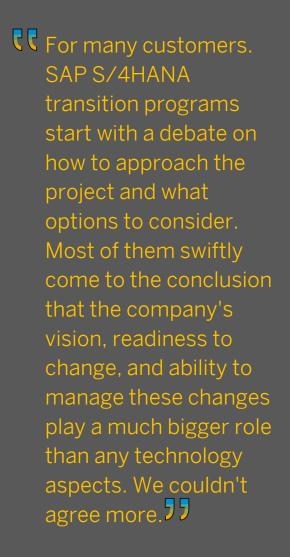
Get ahead start on simplification items. The simplification items provide the understanding of changes between your SAP ERP 6.x and S/4HANA end state. Analyze and develop strategies early to address larger simplification impacts.

Carefully inspect custom code. Analyzing your custom RICEFWs for business use is a great start. Often RICEFWs built years ago are not relevant and thus not required for remediation.

Don't overlook SAP add-ons and partner system integration readiness. SAP add-ons that are active in your SAP ERP 6.x solution need to be updated to the latest S/4HANA version. Many times older 3rd party extensions will not be certified for the latest S/4HANA version.

Assessing business and system downtime. One 10 of the most important activities to perform is mocking your conversion as soon as possible in the transition project lifecycle. You must know ASAP how long your business outage will be in cutover.

> Build realistic estimates for the project. The more you maximize the Discovery Phase and practice active remediation and planning, the better your estimates will be. Be careful selecting the low bidder, chances are, it is too good to be true.



8

9

11

Preparing for the transition using the discovery phase



WAVE 1 **OBJECTIVES**

- Prove portability and architecture
- Prove technical capabilities and accessibility of AWS Cloud
- Initiate strategic use of Solution Manager for application maintenance

WAVE 2 OBJECTIVES

- Ready ECC PoC1 for service check points
- Run S/4HANA Readiness Check
- Evolve technical architecture build plan

WAVE 3

OBJECTIVES

- Mirror FCC PoC1 to create FCC PoC2
- Upgrade new mirror copy of ECC PoC2 to create S/4HANA PoC and document technical S/4HANA buildout and remediation steps

ABAP test cockpit

checks (remotely)

AWS SAP

S/4HANA POC1

- Execute functional confirmation of ECC PoC1 across workstreams
- Perform Fit/Gap Analysis across workstreams using S/4HANA Readiness Check inputs and S/4HANA PoC and document digital improvements and new business functionality 'wish lists'
- Assess Solution Manager use strategy for ongoing system conversions





Key Contacts



Michael DiGiandomenico CEO and President M. 610.220.1498 E. michael.digiandomenico@savantis.com



Michael Eash Global VP – SAP S/4HANA + CX M. 484.340.0594 E. michael.eash@savantis.com



William Sherry Global VP – SAP Cloud + Managed Services M. 484.716.1103 E. william.sherry@savantis.com



Mark Dooling Global Director – SAP S/4HANA + Supply Chain M. 201.306.4461 E. mark.dooling@savantis.com

Savantis Solutions SAP Services



SAP S/4HANA INTELLIGENT ENTERPRISE S/4HANA Digital Transformation S/4HANA Roadmapping + Advisory S/4HANA Greenfield Implementations S/4HANA Brownfield Conversions

\mathbb{O}	

SAP SUPPLY CHAIN OPTIMIZATION

SCM Roadmapping + Advisory SAP Advanced ATP & Extended Warehouse Management SAP IBP & SNC SAP IoT and Robotics Integration



SAP OMNICHANNEL CUSTOMER EXPERIENCE

SAP Marketing Cloud SAP Commerce Cloud SAP Sales & Service Cloud SAP Customer Data Cloud



SAP PREDICTIVE & AUGMENTED ANALYTICS

SAP Analytics Roadmapping + Advisory SAP Analytics Cloud SAP Data Warehouse Cloud BW/4HANA

References & Acknowledgements

This document references exerts from numerous SAP materials including past SAP sponsored ASUG materials, SAP Partner Portal resources, SAP blogs, SAP whitepapers and associated materials found in SAP methods and tools across the vast SAP ecosystem. Savantis wishes to thank all those at SAP, who work tirelessly to improve the SAP experience and serve the SAP customer base for their direct and indirect contributions that have made this document possible. We would also like to acknowledge our customers that have contributed to our base of knowledge that has made it possible for those that follow to walk the beaten path you have paved. And to all those SAP customers embarking on their SAP S/4HANA intelligent enterprise journey, your future awaits using the best products and solutions in the world!



© 2022 SAP SE or an SAP affiliate company. All rights reserved.

No part of this publication may be reproduced or transmitted in any form or for any purpose without the express permission of SAP SE or an SAP affiliate company. The information contained herein may be changed without prior notice. Some software products marketed by SAP SE and its distributors contain proprietary software components of other software vendors. National product specifications may vary. These materials are provided by SAP SE or an SAP affiliate company for informational purposes only, without representation or warranty of any kind, and SAP or its affiliated companies shall not be liable for errors or omissions with respect to the materials. The only warranties for SAP or SAP affiliate company products and services are those that are set forth in the express warranty statements accompanying such products and services, if any. Nothing herein should be construed as constituting an additional warranty. In particular, SAP SE or its affiliated companies have no obligation to pursue any course of business outlined in this document or any related presentation, or to develop or release any functionality mentioned therein. This document, or any related presentation, and SAP SE or its affiliated companies' strategy and possible future developments, products, and/or platforms, directions, and functionality are all subject to change and may be changed by SAP SE or its affiliated companies at any time for any reason without notice. The information in this document is not a commitment, promise, or legal obligation to deliver any material, code, or functionality. All forward-looking statements are subject to various risks and uncertainties that could cause actual results to differ materially from expectations. Readers are cautioned not to place undue reliance on these forward-looking statements, and they should not be relied upon in making purchasing decisions. SAP and other SAP products and services mentioned herein as well as their respective logos are trademarks or registered trademarks of SAP SE (or an SAP af



© 2022 Savantis Solutions, LLC. All Rights Reserved.

The information in this document shall not be disclosed outside of ASUG and shall not be duplicated, used or disclosed in whole or in part for any purpose other than to evaluate the subject matter. This document is not an offer or contract. Neither Savantis, nor ASUG has any obligations or liability to the other unless our authorized representatives enter into definitive written agreement. Terms included in this document are not binding unless they are included in such a written agreement. Savantis is not responsible for printing errors in this document that result in information inaccuracies. Products, programs, services or features discussed in this document may be subject to change without notice. Savantis products are subject to withdrawal from marketing and or service upon notice, and changes to product configurations, or follow-on products, may result in changes. This document and all information herein is provided AS IS, without warranty, and nothing herein, in whole or in part, shall be deemed to constitute a warranty. Savantis Products are subject to the Statements of Limited Warranty accompanying the applicable Product. Savantis Program Products are provided subject to their applicable license terms. This preliminary document is for your reference only and is based on similar solutions Savantis has provided to other clients. It has been derived from similar SAP service and licensed products and does not represent a commitment by Savantis.